SPINNER 0.8 mm Coaxial Connector System – Enabling Measurements Up to 165 GHz





56

HIGH FREQUENCY PERFORMANCE WORLDWIDE www.spinner-group.com



SC

The SPINNER Group

For more than 75 years, the SPINNER Group has been setting new standards worldwide in high-frequency technology. Based in Munich with production facilities in Germany, Hungary and China, SPINNER currently has over 900 employees. Our international network of subsidiaries and distributors supports customers in over 40 countries.















TEST & MEASUREMENT

COMMUNICATION

BROADCAST

SATCOM/SPACE

WIND ENERGY

INDUSTRY SUBSEA/OFFSHORE

RF Measurement

These days, up-to-date measurement equipment is essential for all development, production, testing and quality control departments that deal with RF signals on coaxial lines. Particularly for vector network analyzers, high-precision connectors, terminations, and adapters are a must.

The same statement applies to calibration kits and mechanical accessories such as gauges for checking mating face dimensions or torque wrenches for tightening coupling nuts. In all of these cases, SPINNER has established new, extremely high standards of precision which most users would not want to do without.

Precisely measured values are especially important when transmitting high power levels. Other major applications

include extensive testing of mobile communications systems such as LTE, 5G or 6G and wireless data transmission, e.g. via WiMAX, Wi-Fi and RFID.

SPINNER supplies coaxial measurement equipment of outstanding electrical and mechanical quality for use at frequencies up to 165 GHz.

Coaxial and Waveguide Measurement Devices

Coaxial & waveguide measurement devices made by SPINNER are needed for:

VNA / S-Parameter Measurement

- Calibration and verification standards
- Air lines
- · Rotary joints
- Articulated lines
- Adapters
- Connector gauges

Millimeter Wave Measurement

- Ruggedized test port adapters
- mmWave waveguide-to-coaxial adapters
- 0.8 mm & 1.0 mm coaxial connector system
- 1.35 mm E Connector
- EasyLaunch PCB connectors
- · EasySnake flexible dielectric waveguides
- · Connectivity solutions for RF anechoic chambers

PIM Measurement and Test Automation

- EasyDock push-pull adapters
- Low PIM switches
- Low PIM test cables
- · Low PIM rotary joints
- Low PIM loads
- Low PIM passive intermodulation standards

Connectivity Solutions for RF Anechoic Chambers

- · Ruggedized test port adapters
- mmWave waveguide-to-coaxial adapters
- Panel feedthroughs
- Articulated lines
- EasySnake flexible dielectric waveguides
- Rotary joints



Need to Meet Requirements of 5G and Future 6G Technologies?





One of the great challenges in the development of new communication technologies like 6G in the sub-millimeter section such as the D-band frequency range is the flawless and reliable electrical interconnection technology.

Until recently, narrowband rectangular waveguide components were the only option available. Then, the coaxial 0.8 mm connector system (IEC 61169-64) emerged as a standardized solution, eliminating the need for costly plumbing and providing improved bandwidth and measurement capabilities. However, SPINNER goes a step further.

Introducing our revolutionary 0.8 mm coaxial connector system with strengthened outer conductor, offering unmatched precision and performance up to 165 GHz. Our advanced design features a durable solid 0.8 mm interface that ensures damage-free repeated connections while delivering superior electrical characteristics for maximum measurement accuracy. Compared to standard 0.8 mm connectors, our connectors are highly reliable over extended use, maintaining quality, efficiency and full compatibility.

Our state-of-the-art technology features exceptional flexibility and is suitable for measurement applications in all industries. Our system is one of the most versatile options available, providing high-frequency measurement capabilities up to 165 GHz.

For unparalleled precision and performance, choose SPINNER's advanced **"strengthened 0.8 mm coaxial connector system"**. Experience reliable connectivity like never before.

Design Goals

0.8 mm precision interface with:

- Accurate alignment with outer conductor
- ✓ Well-defined reference plane
- Maximized return loss
- ✓ High connector repeatability

- Suitable for precision S-parameter measurements
- Operating frequency range DC to 165 GHz
- Sepecially designed load element up to 150 GHz

Special Design Features

Solid 0.8 mm female - Highly robust mechanics

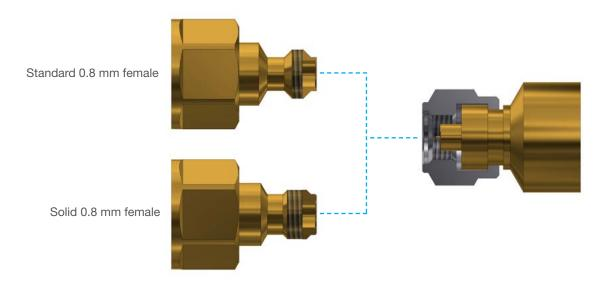
The outer conductor contour of the female connector was designed with a thicker jacket. Benefits: no risk of damaging the standard 0.8 mm female interface any longer.

Comparison of wall thicknessess:

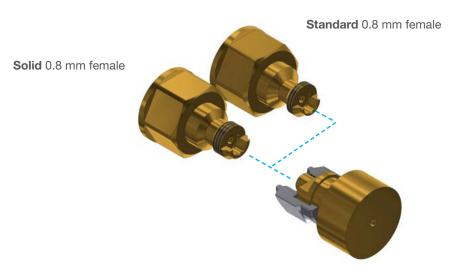
- Left-handed the standard 0.8 mm female with filigree outer shape
- Right-handed the solid 0.8 mm female version



The solid 0.8 mm female is fully mating compatible to the standard 0.8 mm male connector

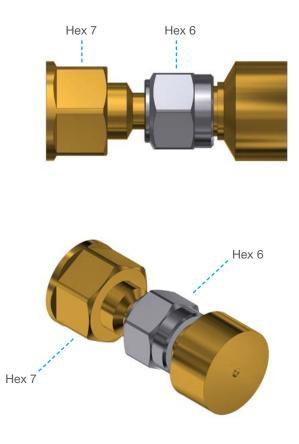


Special Design Features



Wrench size avoid accidental use

In contrast to the coupling nut of the 0.8 mm interface with 6 mm wrench size, the wrench flats for counter holding have been designed in 7 mm. This prevents the accidental use of the counter holding wrench on the coupling nut, which should be tightened with a torque wrench.



0.8 mm OSLT High Precision Calibration Kit, 50 Ohm, Basic Version

Part Number	Description	Frequency Range
BN 530850	0.8 mm OSLT High Precision Calibration Kit with an improved frequency range up to 150 GHz	
BN 530831	Open circuit termination; 0.8 mm male	
BN 530832	Open circuit termination; 0.8 mm female	
BN 530833	Short circuit termination; 0.8 mm male	
BN 530836	Short circuit termination; 0.8 mm female	
BN 530839	Matched load; Precision, 0.8 mm male	
BN 530840	Matched load; Precision, 0.8 mm female	
BN 530841	Adapter; Precision, 0.8 mm male, 0.8 mm male	DC to 150 GHz
BN 530842	Adapter; Precision, 0.8 mm female, 0.8 mm female	
BN 530843	Adapter; Precision, 0.8 mm male, 0.8 mm female	
BN 238748C0001	Torque Wrench Hex 6, 0.45 N·m	
BN 238749C0001	Torque Wrench Hex 6, 0.34 N·m	
BN 238750	Double open-ended wrench 7 mm* USB-Drive with Datasheet, Calibration coefficients	

*In opposite to the coupling nut of the 0.8 mm interface with 6 mm wrench size, the wrench flats for counter holding have been designed in 7 mm. This prevents the accidental use of the counter holding wrench on the coupling nut, which should be tightened with a torque wrench.

0.8 mm OSLT High Precision Calibration Kit, 50 Ohm, Pro Version

Part Number	Description	Frequency Range
BN 530851	0.8 mm OSLT High Precision Calibration incl. Verification Standards with an improved frequency range up to 150 GHz	
Like BN 530850, additionally with:	0.8 mm OSLT High Precision Calibration Kit, Basic Version	
+ BN 530844	Offset Short Circuit, male, 3.09 mm	
+ BN 530845	Offset Short Circuit, female, 3.09 mm	DC to 150 GHz
+ BN 530846	Mismatches 0.8 mm, male, DC to 150 GHz, 30 Ohm	
+ BN 530847	Mismatches 0.8 mm, female, DC to 150 GHz, 30 Ohm	
+ BN 530815	Connector gauge 0.8 mm male	
+ BN 530816	Connector gauge 0.8 mm female	

0.8 mm OSLT High Precision Calibration Kit, 50 Ohm, Max Version

Part Number	Description	Frequency Range
BN 530852	0.8 mm OSLT High Precision Calibration incl. Verification Standards & Extension Kit with an extended frequency range up to 165 GHz	
Like BN 530851, additionally with:	0.8 mm OSLT High Precision Calibration Kit incl. Verification Standards, Pro Version	
+ BN 530834	Short circuit termination; 0.8 mm male (Offset length L2)	
+ BN 530835	Short circuit termination; 0.8 mm male (Offset length L3)	DC to 165 GHz
+ BN 530837	Short circuit termination; 0.8 mm female (Offset length L2)	
+ BN 530838	Short circuit termination; 0.8 mm female (Offset length L3)	
+ BN 533192	2 pcs Adapter; Precision, R 1.4k, 0.8 mm female	
+ BN 533193	2 pcs Adaptor; Precision, R 1.4k, 0.8 mm male	

Verification Standards

Part Number	Description	Frequency Range
BN 530844	Short circuit termination; 0.8 mm male (Offset length 3.09 mm)	
BN 530845	Short circuit termination; 0.8 mm female (Offset length 3.09 mm)	
BN 530846	Mismatched load; Precision, 0.8 mm male	DC to 150 GHz
BN 530847	Mismatched load; Precision, 0.8 mm female	

Offset Shorts

Part Number	Description	Frequency Range
BN 530834	Short circuit termination; 0.8 mm male (Offset length L2)	
BN 530835	Short circuit termination; 0.8 mm male (Offset length L3)	DC to 165 GHz
BN 530837	Short circuit termination; 0.8 mm female (Offset length L2)	DC 10 165 GHZ
BN 530838	Short circuit termination; 0.8 mm female (Offset length L3)	

Adapters

Part Number	Description	Frequency Range
BN 534950	Adapter; Precision, 1.35 mm male, 0.8 mm female	
BN 534951	Adapter; Precision, 1.35 mm male, 0.8 mm male	DC to 150 GHz
BN 534954	Adapter; Precision, 1.35 mm female, 0.8 mm female	
BN 534955	Adapter; Precision, 1.35 mm female, 0.8 mm male	
BN 533164	Adapter; Precision, 1.0 mm female, 0.8 mm male	
BN 533165	Adapter; Precision, 1.0 mm male, 0.8 mm female	DC to 120 GHz
BN 533166	Adapter; Precision, 1.0 mm male, 0.8 mm male	
BN 533167	Adapter; Precision, 1.0 mm female, 0.8 mm female	
BN 533137	Adapter; Precision, R 1.2k (WR 8), 0.8 mm female	90 to 140 GHz
BN 533150	Adapter; Precision, R 1.2k (WR 8), 0.8 mm female, right-angle	50 to 140 GHZ
BN 533173	Adapter; Precision, R 1.4k (WR 7 / WR 6.5), 0.8 mm female, right-angle	110 to 150 GHz
BN 533192	Adapter; Precision, R 1.4k (WR 6.5), 0.8 mm female	110 to 165 GHz
BN 533193	Adapter; Precision, R 1.4k (WR 6.5), 0.8 mm male	

Board Connectivity

Part Number	Interface type A	Frequency range	Return loss, min.
BN 533408	0.8 mm female	DC to 150 GHz	10 db @ DC to 150 GHz

Cable Connectors

Part Number	Description	Frequency range	Return loss, min.
BN 530825	Cable connector; 0.8 mm male, UT-034 (male-thru)	DC to 150 GHz	15 db / 17 db @ DC to 90 GHz 12 db / 15 db @ 90 to 110 GHz 10 db / 12 db @ 110 to 150 GHz
BN 530827	Cable connector; 0.8 mm male, UT-034 (solder pin)		16 db / 20 db @ DC to 90 GHz 14 db / 17 db @ 90 to 110 GHz 12 db / 15 db @ 110 to 150 GHz
BN 530826	Cable connector; 0.8 mm male, UT-031 (male-thru)		t.b.d.
BN 530828	Cable connector; 0.8 mm male, UT-031 (solder pin)		t.b.d

Single Channel Coaxial Rotary Joint

Part Number	Interface type A	Interface type B	Frequency range	VSWR, max.
BN 8350BNE1	0.8 mm female	0.8 mm female	DC to 150 GHz	1.2 @ DC to 26.5 GHz 1.4 @ 26.5 to 70 GHz 1.5 @ 70 to 120 GHz 1.6 @ 70 to 150 GHz

Matched Load 0.8 mm, 1 W

Part Number	Description	Frequency range	Power handling	Return loss, min.
BN 531716	Matched Load 0.8 mm male	DC to 150 GHz	1 W	10 dB @ DC to 150 GHz
BN 531718	Matched Load 0.8 mm female	DC to 150 GHz	1 W	10 dB @ DC to 150 GHz

Connector Gauges

Part Number	Description
BN 530815	Connector gauge 0.8 mm male
BN 530816	Connector gauge 0.8 mm female

Torque Wrenches

Part Number	Description
BN 238748C0001	Torque Wrench 6 mm, 0.45 N·m
BN 238749C0001	Torque Wrench 6 mm, 0.34 N·m
BN 238750	Counter Wrench 7 mm

Notes

Notes



HIGH FREQUENCY PERFORMANCE WORLDWIDE

SPINNER designs and builds cutting-edge radio frequency systems, setting performance and longevity standards for others to follow. The company's track record of innovation dates back to 1946, and many of today's mainstream products are rooted in SPINNER inventions.

Industry leaders continue to count on SPINNER's engineering excellence to drive down their costs of service and ownership with premium-quality, off-the-shelf products and custom solutions. Headquartered in Munich, Germany, the global frontrunner in RF components remains the first choice in simple-yet-smart RF solutions.

www.spinner-group.com

SPINNER GmbH

Headquarters Erzgiessereistr. 33 80335 Munich GERMANY Phone: +49 89 12601-0 info@spinner-group.com

SPINNER France S.A.R.L.

24 Rue Albert Priolet 78100 St. Germain en Laye **FRANCE** Phone: +33 1 74 13 85 24 info-france@spinner-group.com

SPINNER Telecommunication

Devices (Shanghai) Co., Ltd. 351 Lian Yang Road Songjiang Industrial Zone Shanghai 201613 **P.R. CHINA** Phone: +86 21 577 45377 info-china@spinner-group.com

SPINNER Austria GmbH

Modecenterstraße 22/C38 1030 Vienna AUSTRIA Phone: +43 1 66277 51 info-austria@spinner-group.com

SPINNER Electrotécnica S.L.

c/ Perú, 4 – Local n° 15 28230 Las Rozas (Madrid) **SPAIN** Phone: +34 91 6305 842 info-iberia@spinner-group.com

SPINNER ICT Inc.

2220 Northmont Parkway, 250 Duluth, GA 30096 **USA** Phone: +1 770 2636 326 info@spinner-group.com

SPINNER UK Ltd.

Suite 8 Phoenix House Golborne Enterprise Park, High Street Golborne, Warrington WA3 3DP **UNITED KINGDOM** Phone: +44 1942 275222 info-uk@spinner-group.com

SPINNER Nordic AB

Kråketorpsgatan 20 43153 Mölndal **SWEDEN** Phone: +46 31 7061670 info-nordic@spinner-group.com